

Catalog: OM233970



Scan to get more validated information

# **GFP** Antibody

Catalog: OM233970

### **Product profile**

Product name GFP Antibody

Antibody Type Tags Antibodies

## **Key Feature**

**Clonality** Monoclonal

**Isotype** IgG2a

Clone Number 4B10B2

Host Species Mouse

Tested Applications WB

Species Reactivity Human

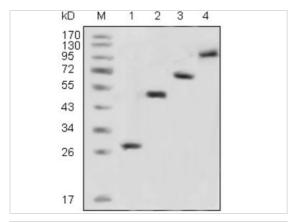
Concentration 1 mg/ml

Purification

## **Target Information**

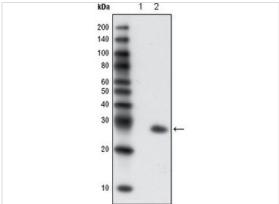
**Tissue Specificity** Purified recombinant fragment of GFP expressed in E. Coli.

## **Application**



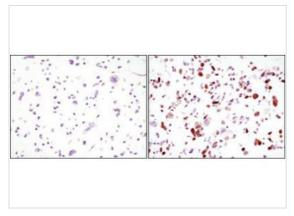
#### **Application**

Figure 1: Western blot analysis using anti-GFP monoclonal antiobdy against recombinant GFP fusion protein(1) and various recombinant fusion protein with GFP tag(2, 3, 4).



#### Application

Figure 2: Western blot analysis using anti-GFP monoclonal antiobdy against extracts from HCC827 cells, untransfected (1) and transfected with GFP(2).



#### **Application**

Figure 3: Immunocytochemistry analysis of HCC827 cells, untransfected(left) or transfected with GFP(right) using anti-GFP monoclonal antibody.

Application Notes WB~~1:500 - 2000.:

### **Additional Information**

Form Liquid

Storage Instructions For short-term storage, store at 4° C. For long-term storage, aliquot and store at -20°C or below. Avoid

multiple freeze-thaw cycles.

Storage Buffer Purified recombinant fragment of GFP expressed in E. Coli.

**Note** The product is for research use only,not for use in diagnostic or therapeutic procedures.

## OmnimAbs.com

order@Omnimabs.com

506 N. GARFIELD AVE #210 ALHAMBRA, CA 91801

This product is for research use only and is not approved for use in humans or in clinical diagnosis. Primary Antibodies are guaranteed for 1

