

Catalog: OM156777



Scan to get more validated information

HA-probe Antibody (Y-11) PerCP

Catalog: OM156777	
	100ul

Product profile

Product name HA-probe Antibody (Y-11) PerCP

Antibody Type Primary Antibodies

Modification Notes Plasmid vectors for the expression of coding regions of eukaryotic genes in bacterial, insect and mammali

an hosts are in common usage; such expression vectors are frequently used to encode hybrid fusion prote eins consisting of a eukaryotic target protein and a specialized region designed to aid in the purification and visualization of the target protein. For example, the pCDM8 expression vector and derivatives thereof encode fusions between the target protein and an 11 amino acid peptide derived from the influenza protein hemagglutinin (HA). The HA epitope tag is useful in Western blotting and immunohistochemical localization of expressed fusion proteins when examined with antibodies raised specifically against the HA-epit

ope tag.

Key Feature

Clonality Polyclonal

Isotype IgG

Host Species Rabbit

Tested Applications WB ,IP ,IF ,FC ,ELISA ,ChIP

Species Reactivity Human Mouse Rat

Concentration 1mg/ml

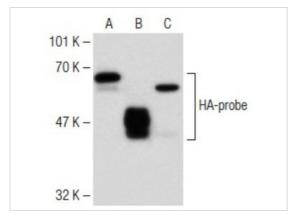
Purification Affinity purified

Target Information

Alternative Names epitope mapping within an internal region of the influenza hemagglutinin (HA) protein

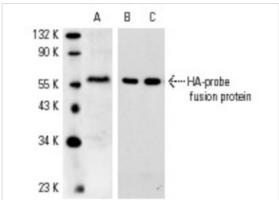
Tissue Specificity epitope mapping within an internal region of the influenza hemagglutinin (HA) protein

Application



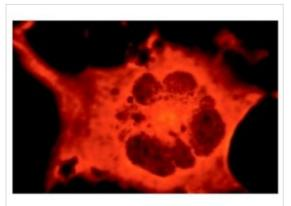
Application

Western blot analysis of HA-probe expression in HA tagged β 2B Tubulin (A), HA tagged 3pk (B) and HA tagged PTP 1B (C) transfected lysates.



Application

Antibodies tested include HA-probe (Y-11)-G: (A) and HA-probe (Y-11): (B,C).



Application

Immunofluorescence staining of methanol-fixed COS cells transfected with HA fusion protein showing cytoplasmic staining.

Application Notes recommended for detection of proteins containing the HA tag by WB, IP, IF, FCM and ELISA:

Additional Information

Form Liquid

Storage Instructions For short-term storage, store at 4° C. For long-term storage, aliquot and store at -20°C or below. Avoid

multiple freeze-thaw cycles.

Storage Buffer phosphate buffered saline, pH 7.4, 150mM NaCl, 0.02% sodium azide and 50% glycerol.

Note The product is for research use only,not for use in diagnostic or therapeutic procedures.

OmnimAbs.com

order@Omnimabs.com

506 N. GARFIELD AVE #210 ALHAMBRA, CA 91801

This product is for research use only and is not approved for use in humans or in clinical diagnosis. Primary Antibodies are guaranteed for 1

